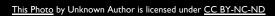
Week 9: June 1 - 5

0000

Instructions, Lessons and Links



This is your list of activities for the week.

You may find it helpful to have a printed copy. There is also a copy on SeeSaw for you to fill out.

<u>WHEN</u> you do the activities is up to you, but you should try to get all of the activities done by Friday.

Check them off as you complete them and submit your completed 9 Square on SEESAW at the end of the week!

O Virtual Field Day	Writing O Listen to Mrs. Goruk read "Be You" -SEESAW O Personal Profile O Classmate Profile PLEASE COMPLETE!!!	O Teams Lesson O Khan Academy O Booklet Practice: 3 - 4 pages Subtraction with Regrouping (3 digit) - SEESAW
 Numeracy You Tube Video - X and / Relationships Dividing and Multiplying- booklet/SEESAW Practice Pages (3) Fact Families - SEESAW 	Read for AT LEAST 20 minutes! 0 Monday 0 Tuesday 0 Wednesday 0 Thursday 0 Friday	ReadingO Completion of Book Report - SEESAWO Audible StoriesO Fable: The Boy Who Cried Wolf
Just For Fun June When you are finished the other activities do these! SEESAW O Science Experiment of Choice O Show us your talent!	 Meetings Math Lessons: Tuesday at 10:00am Scattergories! Friday at 10:00am 	Numeracy/ Literacy O Prodigy/Math Games O Mr. DeMaio's Multiplication Songs O Raz Kids



Uvirtual Field Day

vi <mark>RtuAL Field</mark> DAy
Complete as many activities as you want! Make sure to take pictures and
videos while you are doing the activities. Write down the points you get on
the next page. Let's see who will get the most amount of points in our class

	Click here to get in some yoga 2 points	How many push ups can you do in 1 minute? (each pushup is a point)	See how long you can keep jumping skip rope for 4 poinis	Click here to do the bottle flip challenge 1 point for each successful flip
h	Click here to learn Iow to play bowl ball. Tally up your	Click here to learn about the shoe challenge. Play!	Create and play a game of hopscotch 3 points	Click here to learn the rules to the towel challenge. Tally your points .
	lick here to learn the rules to Corn Hole Paper Plane Challenge. Tally Points	Time how long you can balance on one foo l 5 points	Count how many times you can hula hoop in 3 minutes 2 points	Water balloon toss (see how many you can get in a bullseye) 5 points
	Click here for the rules to the egg challenge. Count now many rounds you got without dropping it	Click here to play backboard bank it. Count how many	Click here to learn the rules to "If the shoe fits" 6 points	Click here to learn the clothes relay rules. 7 points

Check out the Virtual Field Day link on my webpage. Some of the boxes are links to online activities so check them out! Challenge a family member or two and keep track of your points if you want to! Take photos and submit them on SeeSaw to be part of the blogspace!



I NEED YOUR HELP!! PLEASE COMPLETE THIS ACTIVITY!

I am working on a year end project and I need your help! I am putting it on the webpage, in SeeSaw and sending it in an email... that's how much I want you to do it! My project will be incomplete without the contribution from EVERYONE!

FIRST: Login to SeeSaw and listen to Mrs. Goruk read "Be You"

NEXT: I want you to spend time thinking about the WHOLE Grade 3 year (not just these last couple months). I want you to think about all of the amazing things we did together – events, field trips, art and science projects, games we played, etc. and then fill our your **personal profile**. I want you to try to write in complete sentences where appropriate.

LAST: I want you to think about your classmates and your teacher. Think of POSITVE words that describe EACH of them. Really think about that person and their personality. Think of a word (or two) that is TRUE for that person and fill out the classmate profile... try to come up with different words for different people (not the same words for all). Be specific. Be kind. You can do it. ©



- Listen to Mrs. Goruk read "Be You" By Peter H Reynolds -SEESAW
- Personal Profile SEESAW
- □ Classmate Profile SEESAW



Teams Lesson:

 If you are able, join the Teams meeting to learn how to subtract with regrouping with Mrs. Goruk (see meeting page for details). You will work through Lesson 9 in your booklet together!

Khan Academy

2. If you are unable to join a meeting (or if you want/need more instruction) login to Khan Academy to learn how to subtract with regrouping. There are three videos and some practice activities assigned.

Numeracy

Teams Lesson: Regrouping With Mrs. Goruk

Khan Academy –
 Subtracting With
 Regrouping

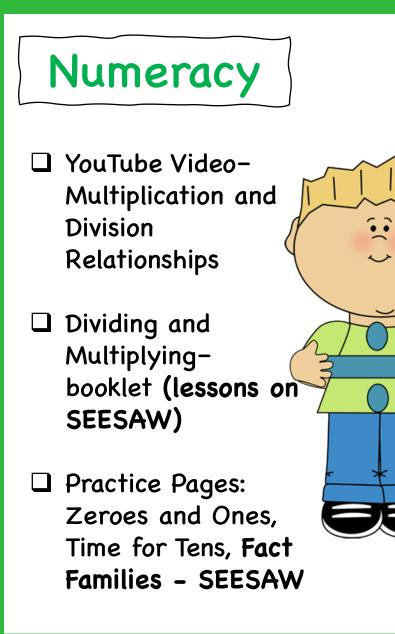
Booklet Practice:
 Exploring Subtraction
 Strategies, Subtract
 with Regrouping (2
 digit), Subtraction with
 Regrouping (3 digit) SEESAW

Booklet Practice:


3. There are multiple pages for you to practice your skills! Please have a parent or older sibling mark the first page after you complete it so you know you are on the right track!

Complete or upload the ONE Triple Digit Subtraction with Regrouping page on SeeSaw so I can see how you are doing!

There is a page called "Subtract with Regrouping" that has 56 questions on it... your parents get to decide how many you need to complete depending on how much practice you need with this skill!



- Click <u>HERE</u> to watch the video called "Multiplication and Division Relationships" on YouTube
- 2. Login to SeeSaw to watch the videos of Mrs. Goruk helping you with Lesson 6: Dividing and Multiplying. Grab your blue to division booklet so you can work through the lesson with me!
- 3. There are 3 practice pages in your booklet: Zeroes and Ones, Time for Tens and Fact Families.
- Complete the Fact Families page on SeeSaw or upload a photo from your booklet!



This Photo by Unknown Author is licensed under CC BY

READ!

This box will ALWAYS be the same every week! Check off a box each day when you read for AT LEAST 20 minutes.

WHAT you choose to read is up to you! Your Raz Kids link is posted on <u>Mrs. Goruk's teacher page</u> under Language Arts and there are some new and really cool free options on the <u>Yellow Team's Grade 3</u> <u>Webpage</u> under Literacy → Reading as well.

SOME READING OPTIONS INCLUDE:

-Raz-Kids -Magazines

-Get Epic (class code: wyp7217) -Audible Stories -Storyline Online

BOOKS

Reading

Book Report – Finish

□ Audible Stories

□ Fable: The Boy Who Cried Wolf


1. Finish & complete your Big Book Report and take photos to upload it onto SeeSaw!

2. Check out Audible stories <u>HERE</u> and spend some time reading online!

3. Fable: The Boy Who Cried Wolf

Click <u>HERE</u> to listen to the story "The Boy Who Cried Wolf" retold by B. G. Hennessy.

Then find your paper copy of "The Boy Who Cried Wolf" in your Work Portfolio. Read it and complete the pages that go along with it!



It's JUNE and often that means that it gets hard to focus on school work. BUT we have THREE WEEKS LEFT! You can work hard for 3 more weeks!

So as incentive to KEEP GOING... IF you <u>finish</u> your Reading, Writing, Subtraction and Multiplication/Division lessons THEN you can work on one or more of these activities to post to SeeSaw to share on our blog!

I. Complete a cool Science
Experiment! Take photos or a video and upload it to SeeSaw for the blog.
Check out this website <u>HERE</u> for some ideas or find your own!
There are TONS of ideas online!
Find something that interests you!



2.What is your **talent**? Create a video of yourself teaching or showing off your talent! Post it to SeeSaw for the blog!



□ Science Experiment

□ Talent Show

ENT



Math Lesson – Triple digit Subtraction Using Borrowing □ Tuesday at 10:00am

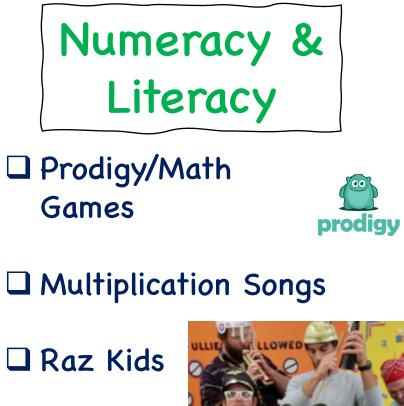
Scattergories □ Friday at 10:00am



1. Online Math Lesson-Tuesday at 10am

Get a head start on your math booklet work this week by attending the online math class! Mrs. Goruk will teach you triple digit subtraction using borrowing! You will need your Number Operations booklet/paper, pencil and eraser. You may also want your 100 Chart.

2. Scattergories Categories – Friday at 10:00am On Friday we will meet and play Scattergories! You can print the paper from the webpage or on Teams OR you can just grab a paper and write the categories down the side! The only other thing you need is a pencil! ③





Login to some of our favorite websites to spend some time working on your numeracy skills!

<u>Prodigy</u> OR ANY Math Games on Mrs. Goruks <u>Webpage</u>

Click <u>HERE</u> for Mr. DeMaio's Multiplication Songs or find them on my webpage under Students \rightarrow Math: Multiplication \rightarrow Magnificent Multiplication Songs

Raz Kids Spend some time reading on your Raz Kids account!

Raz-Kids